### ARE YOU PROTECTED?

GET AHEAD OF THE CURVE

DELL EMC - GLOBAL DATA PROTECTION INDEX 2018



### **Demographics**

2,200
IT DECISIONMAKERS
IN 3 REGIONS:

INDEPENDENT RESEARCH AND ANALYSIS: VANSON BOURNE

500 Americas 1,100 Europe, Middle East, and Africa

600 Asia Pacific Japan







BOTH PUBLIC AND PRIVATE ORGS



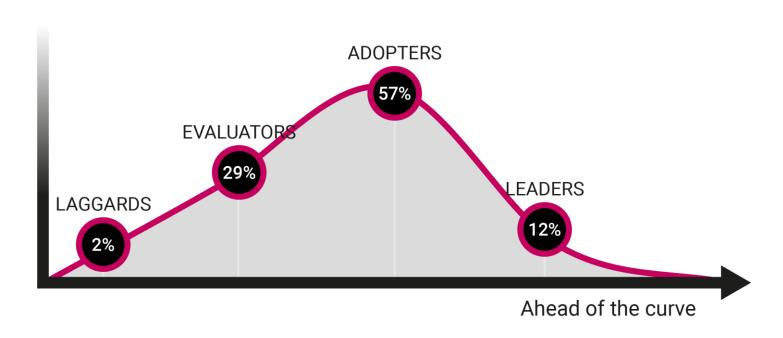


### MATURITY CURVE



### Data protection maturity curve 2018

### **AROUND** ONE IN TEN **ORGANIZATIONS ARE** CONSIDERED TO BE DATA PROTECTION LEADERS IN 2018 (COMPARED TO 2% IN 2016)

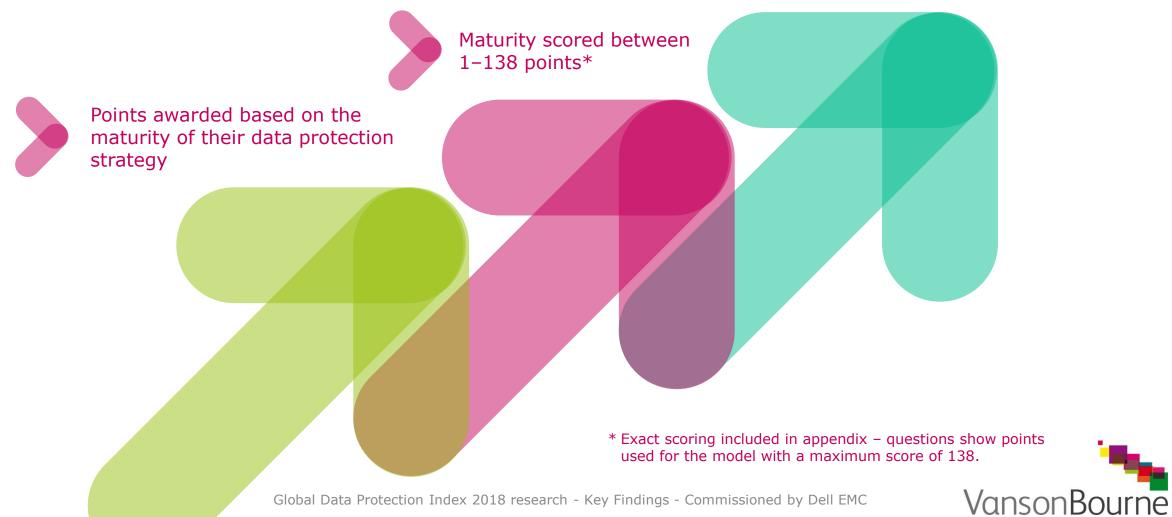




### Maturity index

#### More points awarded for:

- Shorter recovery times
- Confidence in backup infrastructure
- Modern backup systems
- Higher valuation of data



### Profile characteristics

### The profile characteristics for each of the following maturity groups tend to be...

### Laggards



- Place little or no value on data
- Have DP solutions that will not meet future challenges
- No consideration of public cloud for DP
- Recovery times often over 12 hours
- Little or no confidence in terms of DP compliance, meeting SLOs, and recovering data in the event of data loss

#### **Evaluators**



- See the potential value of data
- Have DP solutions that will meet a minority of future challenges
- Minimal use of public cloud for DP
- Recovery times 3-9 hours
- Several doubts in terms of DP compliance, meeting SLOs, and recovering data in the event of data loss

#### Adopters



- Starting to invest in tools to monetize data
- Have DP solutions that will meet most future challenges
- Use of public cloud for DP
- Recovery times 2-6 hours
- Moderate confidence in terms of DP compliance, meeting SLOs, and recovering data in the event of data loss

#### Leaders



- Place a very high value on data (data = capital)
- Have DP solutions that will meet all or most future challenges
- Advanced use of public cloud for DP
- Recovery times under 2 hours
- Highly confident in terms of DP compliance, meeting SLOs, and recovering data in the event of data loss



### Maturity rank by country

Rank	Country	Percentage of Leaders in 2018	Difference (vs. 2016 ranking)
#1	India	30%	Up 8
#2	Mainland China	27%	Down 1
#3	Brazil	23%	Down 2
#4	Italy	20%	Up 11
#5	Japan	18%	Up 10
#6	US	16%	Up 3
#7	Mexico	15%	Down 1
#8	Netherlands	13%	Up 7
#9	South Africa	12%	(-)

Rank	Country	Percentage of Leaders in 2018	Difference (vs. 2016 ranking)
#10	Switzerland	12%	(-)
#11	Canada	10%	Down 2
#12	UK	9%	Down 6
#13	Singapore	9%	Down 11
#14	UAE	8%	Up 1
#15	Germany	7%	Down 10
#16	Australia	5%	Down 10
#17	France	3%	Down 16
#18	South Korea	1%	Down 9



### FOCUS OF KEY FINDINGS:

- 1: The value of data
- 2: Data protection solutions currently in place
- 3: Challenges surrounding data protection
- 4: Public cloud changing the data protection landscape
- 5: Disruption experience



### THE VALUE OF DATA



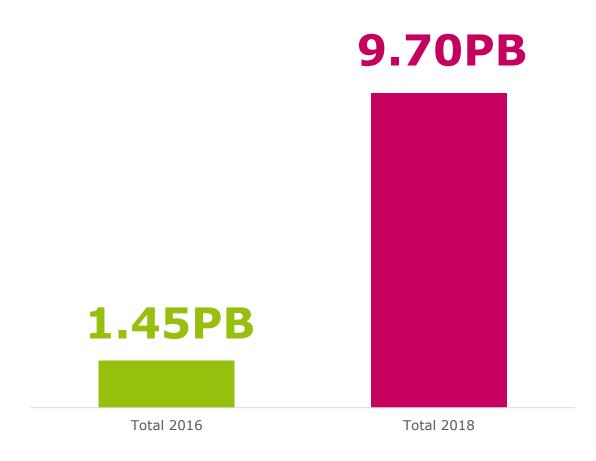
### The ever-increasing volume of data

MANAGE ON AVERAGE

9.70PB

OF DATA IN 2018

IN 2016 IT WAS 1.45PB (A GROWTH OF 569%)

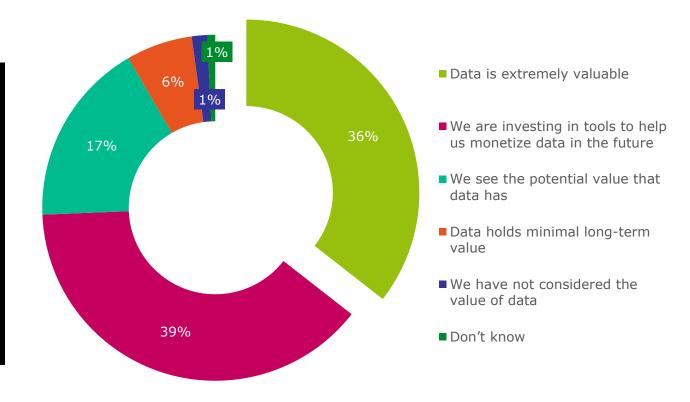




### The value of data

92% SEE THE POTENTIAL VALUE OF DATA

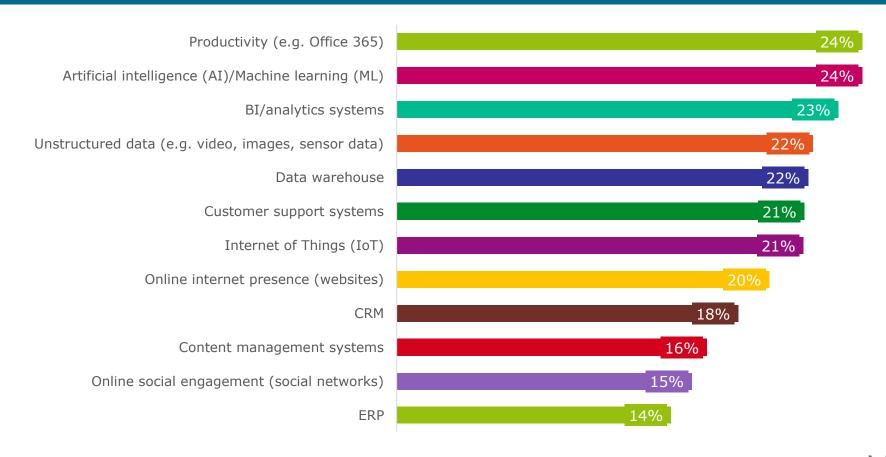
36% CONSIDER DATA
TO BE EXTREMELY VALUABLE





### The most valuable sources of data

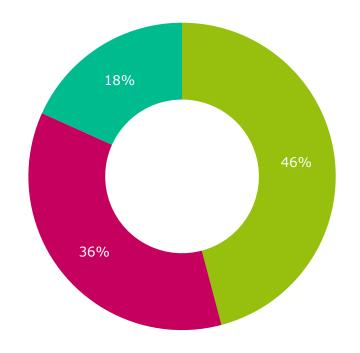
## PRODUCTIVITY APPS AND AI/ML CONSIDERED TWO OF THE MOST VALUABLE SOURCES OF DATA





### Treating data protection differently for different data sources

# 81% TAKE DATA PROTECTION MORE SERIOUSLY FOR 'MORE VALUABLE' DATA



- We take data protection much more seriously for the data that has the greatest monetary value
- We take data protection slightly more seriously for the data that has the greatest monetary value
- We treat all protection of data equally, regardless of the value of the data



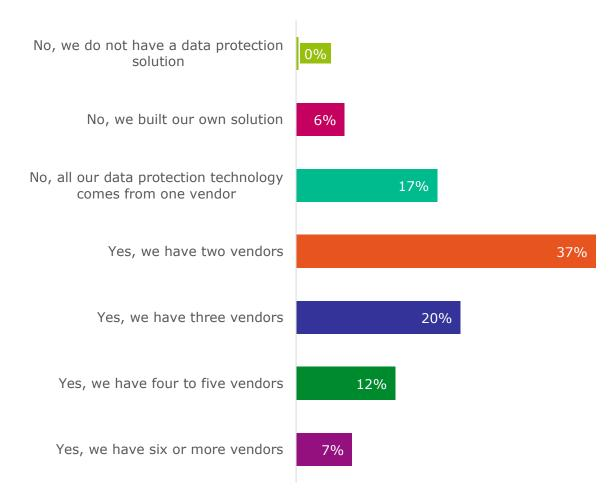
13

## DATA PROTECTION SOLUTIONS CURRENTLY IN PLACE



### Vendors used for data protection infrastructure

76%
USE AT LEAST TWO DATA
PROTECTION VENDORS

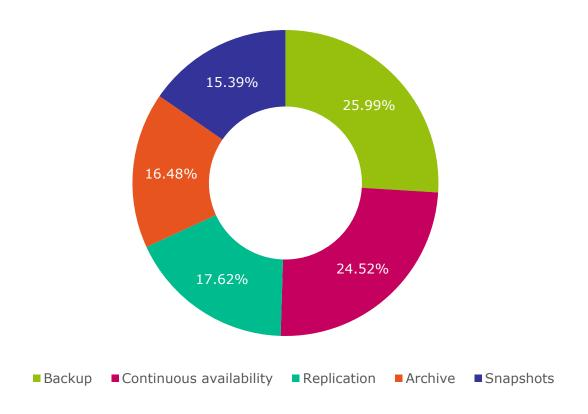




### Data protection solutions used

25.99% of the data IN RESPONDENTS' ORGANIZATIONS IS PROTECTED VIA BACKUP...

...COMPARED TO **24.52%**BY CONTINUOUS AVAILABILITY

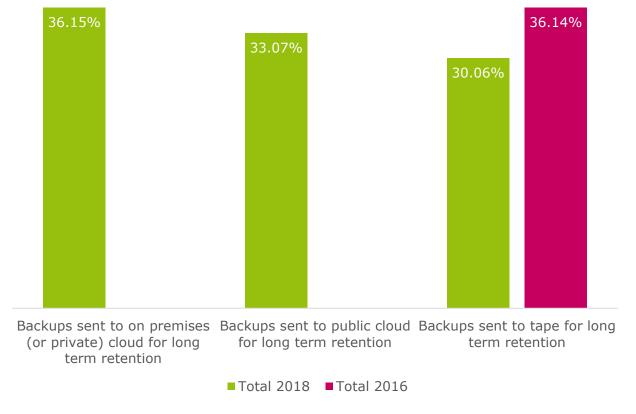




### Backup preferences for long-term retention

PRIVATE CLOUD IS NOW THE MOST POPULAR FOR LONG-TERM RETENTION BUT

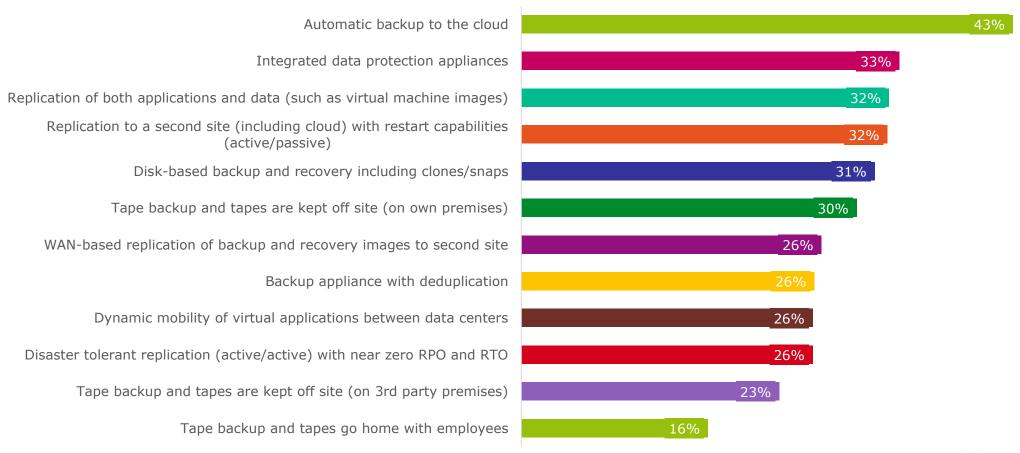
30% ARE STILL USING TAPE





### Technology currently used in availability strategies

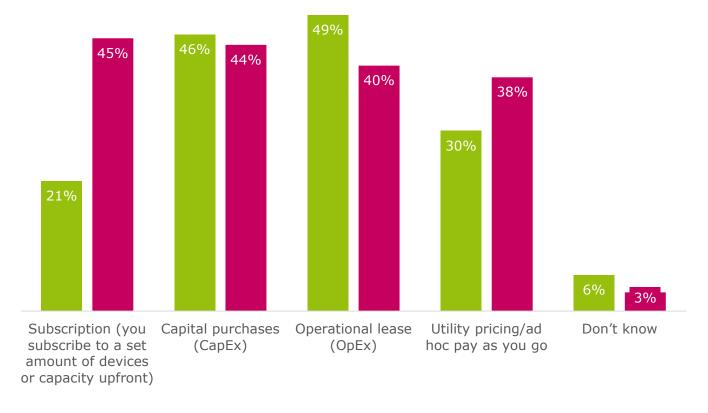
## AUTOMATIC BACKUP TO CLOUD IS THE TECHNOLOGY MOST FREQUENTLY INCLUDED AS PART OF AVAILABILITY STRATEGIES FOR MISSION-CRITICAL WORKLOADS



### Consumption of data protection

## CONSUMPTION OF DATA PROTECTION IS CHANGING

SUBSCRIPTION MODELS ARE
NOW THE MOST POPULAR
METHOD OF CONSUMPTION
- MORE POPULAR THAN
CAPEX AND OPEX



■Total 2016 ■Total 2018

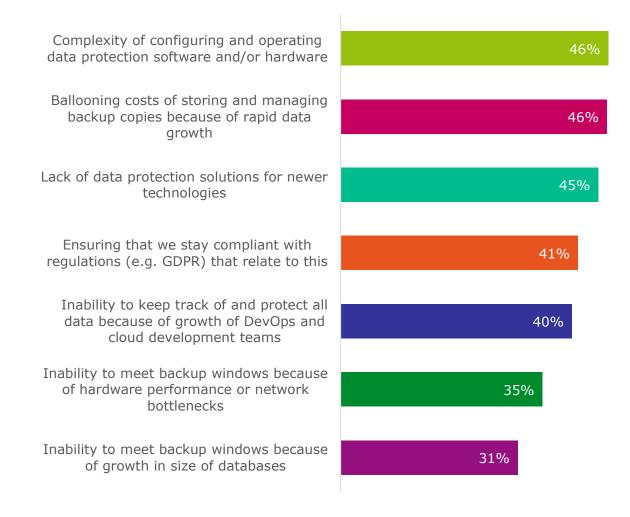


## CHALLENGES SURROUNDING DATA PROTECTION



### Data protection challenges

95% OF RESPONDENTS'
ORGANIZATIONS ARE
FACING AT LEAST ONE
CHALLENGE IN RELATION TO
DATA PROTECTION





### Lack of data protection solutions for newer technology

WE CAN'T FIND DATA PROTECTION SOLUTIONS FOR...


FOR THOSE WHO ARE STRUGGLING TO FIND SOLUTIONS FOR NEWER TECHNOLOGIES...

51%

CANNOT FIND SUITABLE

DATA PROTECTION

SOLUTIONS FOR AI/ML





### Confidence in current data protection solutions

**ONLY** 

37%

ARE VERY CONFIDENT
THAT THEIR
ORGANIZATION IS
MEETING ITS
BACKUP AND
RECOVERY SLOS



AND ONLY

35%

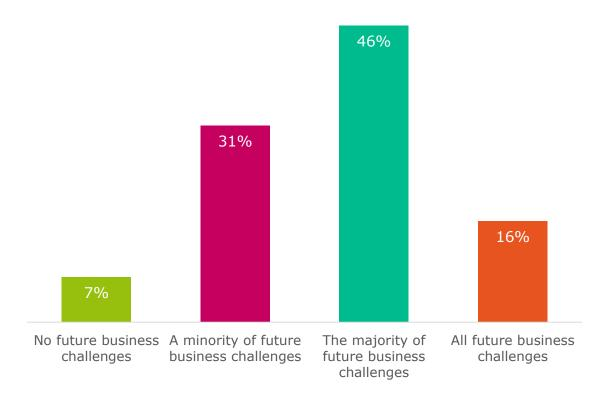
ARE VERY CONFIDENT
THAT THEIR DATA
PROTECTION
INFRASTRUCTURE IS
COMPLIANT WITH
REGULATIONS



### Meeting future business challenges

16%
BELIEVE THAT THEIR
CURRENT DATA PROTECTION
SOLUTIONS WILL BE ABLE TO
MEET ALL FUTURE BUSINESS
CHALLENGES

## OUR CURRENT DATA PROTECTION SOLUTIONS WILL BE ABLE TO MEET...





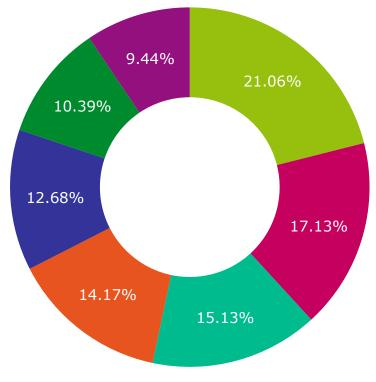
## PUBLIC CLOUD - CHANGING THE DATA PROTECTION LANDSCAPE



### The IT environment in 2018

PUBLIC CLOUD USE HAS INCREASED FROM 29% IN 2016
TO 40% IN 2018

ON-PREMISES SOLUTIONS
HAVE SHRUNK FROM 56% IN
2016 TO 38%




- On-premises physical servers
- On-premises virtualized servers
- Public cloud (IaaS) (e.g. Amazon)
- Public cloud (SaaS) (e.g. SalesForce.com, Office 365)
- Private cloud (IT-as-a-Service, e.g. vRealize platform)
- Public cloud (PaaS/containers)
- Managed service provider (MSP)




### Using public cloud for data protection

## 98% OF THOSE WHOSE ORGANIZATION USES PUBLIC CLOUD REPORT THAT IT FEATURES AS PART OF THEIR DATA PROTECTION INFRASTRUCTURE



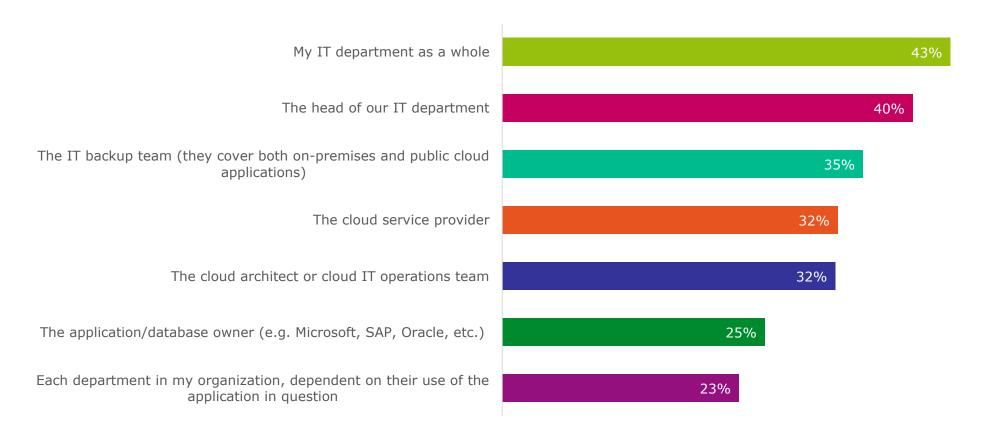
### Data protection considerations in the public cloud

## REQUIREMENTS VARY BY ORGANIZATION WHEN LOOKING AT DATA PROTECTION SOLUTIONS IN A PUBLIC CLOUD ENVIRONMENT



### Responsibility for public cloud-based applications

## THE IT DEPARTMENT AS A WHOLE IS MOST LIKELY TO BE RESPONSIBLE FOR DATA PROTECTION OF PUBLIC CLOUD-BASED APPLICATIONS





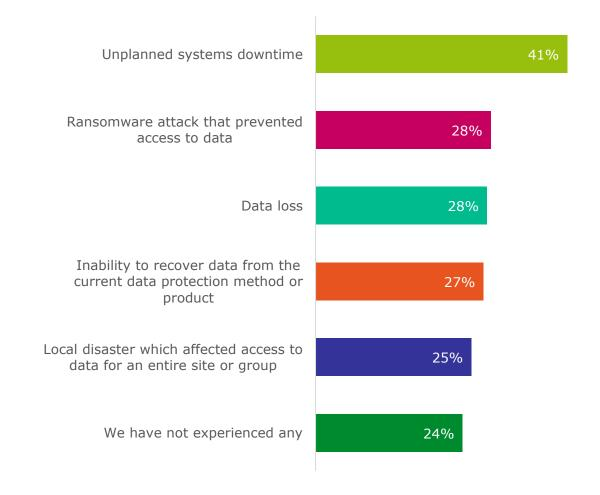
### DISRUPTION EXPERIENCE



### Disruption experiences in the last 12 months

**76%** 

OF RESPONDENTS'
ORGANIZATIONS HAVE
EXPERIENCED DISRUPTION
OF SOME KIND IN THE LAST
12 MONTHS





### The impact of multiple vendors on disruption

### ORGANIZATIONS WITH A SINGLE DATA PROTECTION VENDOR ARE LESS LIKELY TO HAVE EXPERIENCED DISRUPTION IN THE LAST 12 MONTHS



### The cost of unplanned systems downtime

20 HOURS

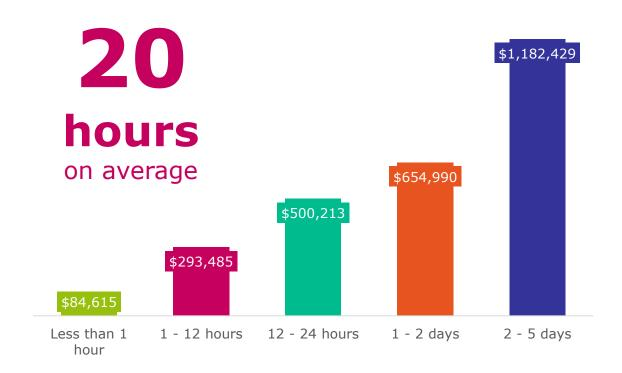
OF DOWNTIME =

\$526,845

COST IN THE LAST 12

MONTHS,

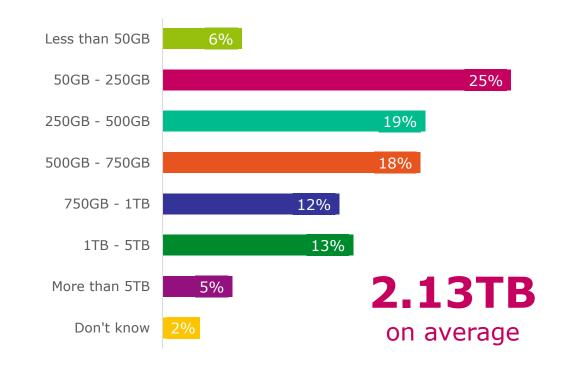
ON AVERAGE





#### The cost of data loss

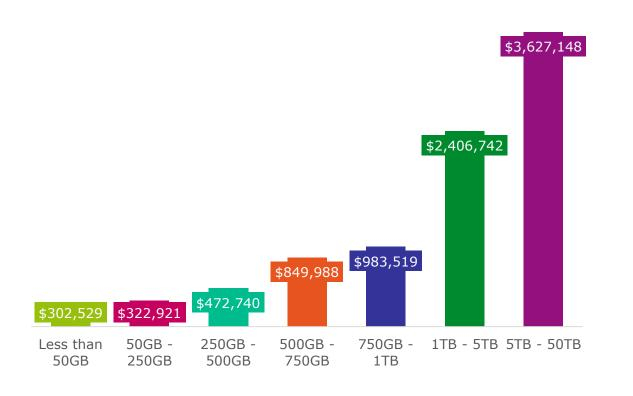
2.13TB OF DATA LOST = \$995,613 COST IN THE LAST 12 MONTHS, ON AVERAGE

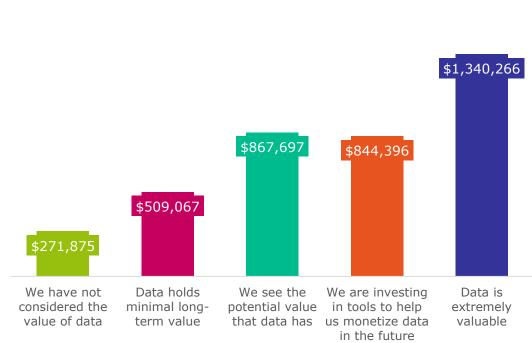




### The more you value data, the more it costs to lose it

## NOT ONLY DOES THE AMOUNT OF DATA YOU LOSE INCREASE THE COST, SO DOES THE VALUE OF THE DATA ITSELF







### Recovering from unexpected critical application downtime

ONLY 8% OF RESPONDENTS
EXPECT THEIR ORGANIZATION'S
RECOVERY TIME TO BE
LESS THAN AN HOUR

THE AVERAGE IS

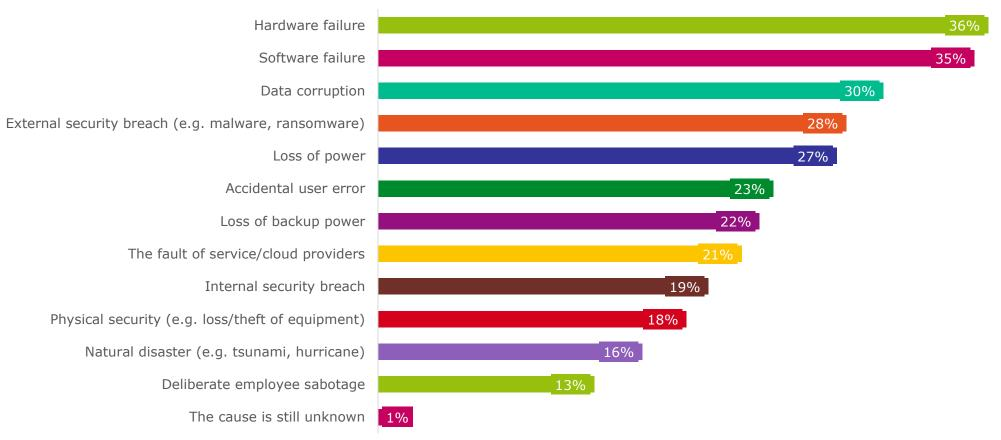
7 HOURS





### What are the causes of this disruption?

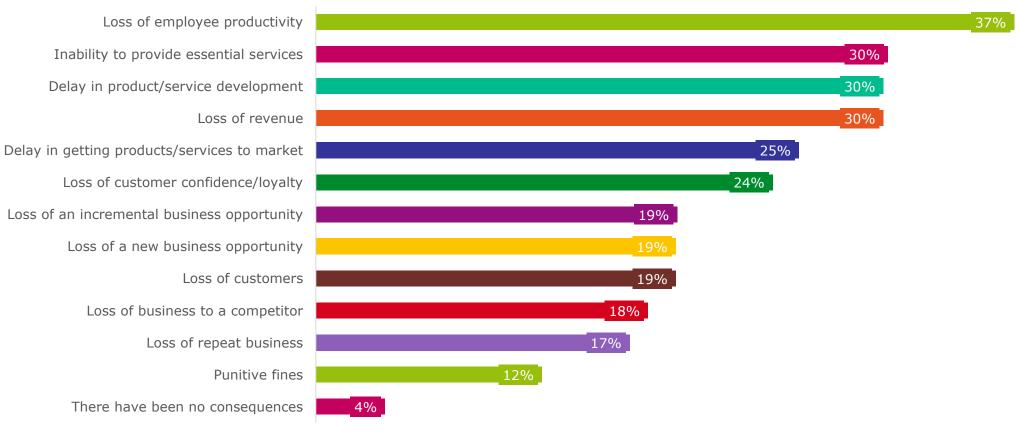
## THERE ARE MANY DIFFERENT CAUSES FOR THIS DISRUPTION, MAKING IT DIFFICULT FOR ORGANIZATIONS TO DEFEND AGAINST





### Consequences of data loss and/or systems downtime

## 96% of organizations that have suffered data loss and/or unplanned systems downtime have experienced consequences





### Confidence in current data protection solutions

IN THE EVENT OF A DATA LOSS INCIDENT, ONLY

33%

ARE VERY CONFIDENT
THAT THEIR
ORGANIZATION COULD
FULLY RECOVER IN
ORDER TO MEET
BUSINESS SLOs



IN THE EVENT OF A
DESTRUCTIVE
CYBERATTACK, ONLY

35%

ARE VERY CONFIDENT
THAT THEIR
ORGANIZATION COULD
RELIABLY RECOVER ALL
BUSINESS-CRITICAL DATA



### Overall confidence when it comes to data protection

## ONLY 8% ARE VERY CONFIDENT THAT THEIR ORGANIZATION CAN DO ALL OF THESE...



...meet its backup and recovery SLOs



...have data protection infrastructure and processes that are compliant with regional governance regulations



...fully recover all systems/data (both on-premises and off) to meet business SLOs in the event of a data loss incident



...reliably recover all business-critical data and protect the most critical data in the event of a destructive cyberattack



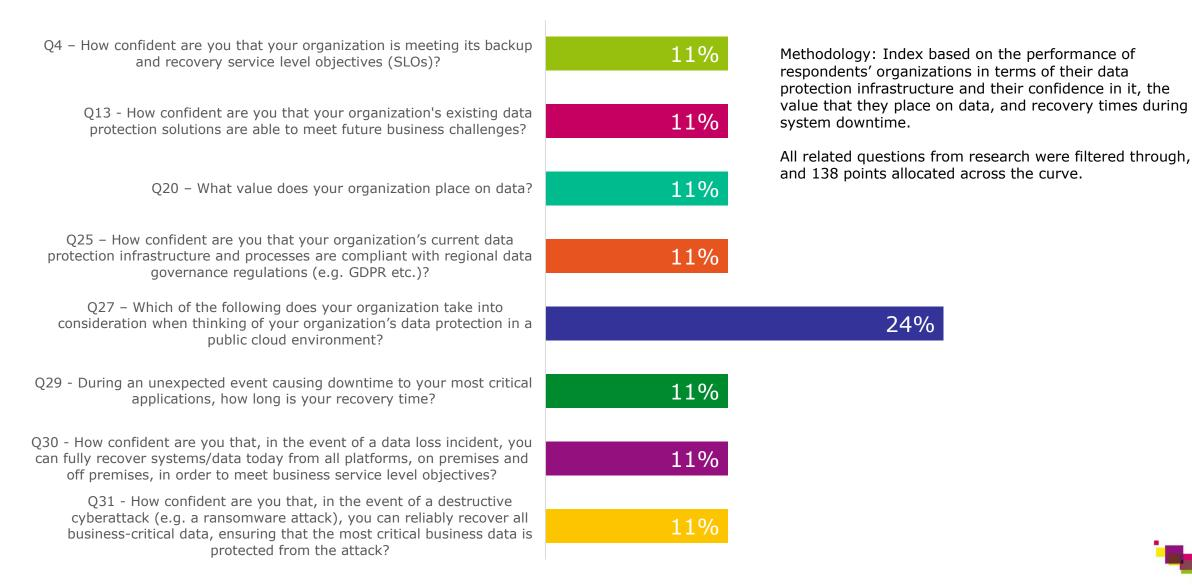
#### Conclusions

- Organizations are now managing a greater volume of data than they ever have before and are assigning a greater value to that data
- Yet many are still facing disruption, including unplanned systems downtime and data loss – and this is coming at an enormous cost
  - The risk is even greater for Data Protection Leaders as they are the ones assigning the greatest value to data
- In most cases, organizations need to improve their data protection infrastructure the majority of respondents highlight at least one area that could be improved or that they do not have confidence in
  - This isn't easy though, with multiple vendors often being used and a complex environment being faced
- Organizations need to be investing in future-ready data protection. This includes moving
  data protection to a cloud environment and ensuring that data protection for emerging
  technologies (e.g. AI/ML) is also accounted for

### APPENDIX - MATURITY MODEL



### Question weighting for DPI maturity model





### Maturity model questions and scores (i)

Q4 – How confident are you that your organization is meeting its backup and recovery service level objectives (SLOs)?

- Not at all confident (0 points)
- Not very confident (1 point)
- Some doubt (5 points)
- Moderately confident (10 points)
- Very confident (15 points)

**Maximum score = 15 points** 

Q13 – How confident are you that your organization's existing data protection solutions are able to meet future business challenges?

- Our current data protection solutions will <u>not</u> be able to meet <u>any</u> future business challenges (0 points)
- Our current data protection solutions will be able to meet a minority of future business challenges (5 points)
- Our current data protection solutions will be able to meet the majority of future business challenges (10 points)
- Our current data protection solutions will be able to meet all future business challenges (15 points)

**Maximum score = 15 points** 

### Q20 – What value does your organization place on data?

- Data is extremely valuable we are currently monetizing it (i.e. data = capital) (15 points)
- We are investing in data retention and analytics tools that will help us to monetize all relevant data in the future (10 points)
- We see the potential value that data has (5 points)
- Data is just a by-product of our business process and holds minimal long-term value (0 points)
- We have not considered the value that data may bring to our business (0 points)
- Don't know (0 points)

**Maximum score = 15 points** 



### Maturity model questions and scores (ii)

Q25 – How confident are you that your organization's current data protection infrastructure and processes are compliant with regional data governance regulations (e.g. GDPR etc.)?

- Not at all confident (0 points)
- Not very confident (1 point)
- Some doubt (5 points)
- Moderately confident (10 points)
- Very confident (15 points)

**Maximum score = 15 points** 

Q27 – Which of the following does your organization take into consideration when thinking of your organization's data protection in a public cloud environment?

Please select all the apply

- The possibility to build our own solutions to address public cloud data protection (3 points)
- The lowest cost public cloud provider or service available (1 point)
- Public cloud protection service offerings compared to 3rd party data protection offerings (feature and workload support) (3 points)
- The ability to scale services as public cloud workload increases (5 points)
- The impact of the data protection infrastructure or services required to protect at scale (5 points)
- Whether we have unified management of backup data stored on-prem and across multi public cloud providers (5 points)
- Visibility of protected cloud infrastructure across multi-regions of the cloud provider (3 points)
- Portability or replication of workload between on-prem and multi cloud providers (3 points)
- Total cost of ownership (TCO) and hard cost savings for using public cloud for disaster recovery (5 points)
- We do not take data protection into account when using public cloud (exclusive) (0 points)

**Maximum score = 33 points** 



### Maturity model questions and scores (iii)

Q29 – During an unexpected event causing downtime to your most critical applications, how long is your recovery time?

- Our recovery time is more than one working day (please specify in days) (0 points)
- Our recovery time is 12 24 hours (2 points)
- Our recovery time is 6 12 hours (4 points)
- Our recovery time is 3 6 hours (6 points)
- Our recovery time is 2 3 hours (8 points)
- Our recovery time is 1 2 hours (10 points)
- Our recovery time is less than an hour (12 points)
- Our recovery time is zero (15 points)
- I do not know (0 points)

**Maximum score = 15 points** 

Q30 – How confident are you that, in the event of a <u>data loss incident</u>, you can fully recover systems/data today from all platforms, on premises and off premises, in order to meet business service level objectives?

- Not at all confident (0 points)
- Not very confident (1 point)
- Some doubt (5 points)
- Moderately confident (10 points)
- Very confident (15 points)

Maximum score = 15 points

Q31 – How confident are you that, in the event of a <u>destructive cyberattack (e.g. a ransomware attack)</u>, you can reliably recover all <u>business-critical</u> data, ensuring that the most critical business data is protected from the attack?

- Not at all confident (0 points)
- Not very confident (1 point)
- Some doubt (5 points)
- Moderately confident (10 points)
- Very confident (15 points)

**Maximum score = 15 points** 



### ARE YOU PROTECTED?

GET AHEAD OF THE CURVE

DELL EMC - GLOBAL DATA PROTECTION INDEX 2018

